## Inside Our New Valuator

#### PG2.


Comparable Property Analysis

Climate Events

#### PG3.

Property Valuation Trends

We Heard You!



# Is it possible to be excited over Property Data? We think so...

We're proud to introduce new features to our Valuator Report - keep watching for more updates planned for 2023!



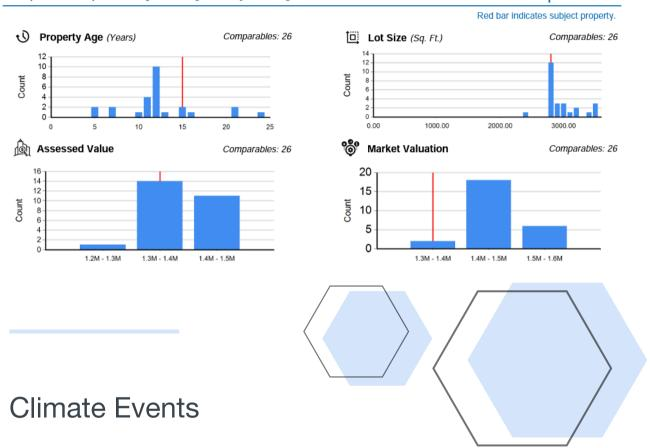
## Jeff Tisdale Chief Executive Officer Landcor Data Corporation jeff@landcor.com

## Comparable Property Analysis

How does the Subject Property "fit" within the group of comparable properties?



#### **Total Number of Comparables: 26**



- Properties noted that were subject to fire and/or flood risk since 2017
- · 250,000 properties identified
- If impacted, the lender will know (a) date of occurrence (b) event name (c) type of event (fire/flood, and (d) notice type alert, order)

#### Climate Events\* Section

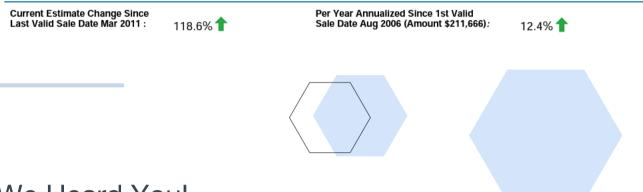
Event Type	Date	Event Name	Alert Notice
Fire	2022-09-01	Battleship Mountain Wildfire	Order
Flood	2022-06-28	Township of Langley	Alert
Flood	2022-02-07	City of Merrit	Order
Flood	2021-12-22	Ebeneezer Flats Ice Jam	Alert
Fire	2021-06-28	Sparks Lake Wildfire	Order
Fire	2018-07-31	Tweedsmuir Park Area	Order
Flood	2017-05-17	Vickers Trail Castle Heights	Alert
Fire	2018-07-31	Tweedsmuir Park Area	Order

<sup>\*</sup> Data As shown in the Valuator (AVM) Report Climate Events Section, where applicable

## **Property Valuation Trends**

- What has been the change in valuation since the *most recent* "valid" sale?
- What has been the equivalent annualized return since the property's first "valid" sale

#### **Property Valuation Changes**



### We Heard You!

We listened to your feedback from our Lender Offer earlier this year and heard you tell us to build in the following data points:

- Postal Code
- Property Value Range
- Zoning Code
- Physical distance of comparable property to the subject property

